


How to Wear Girl Scout Uniforms






Insignia, Pin and Badge Placement

Girl Scout Daisy Tunic & Vest



Girl Scout Brownie Vest

Girl Scout Brownie Sash

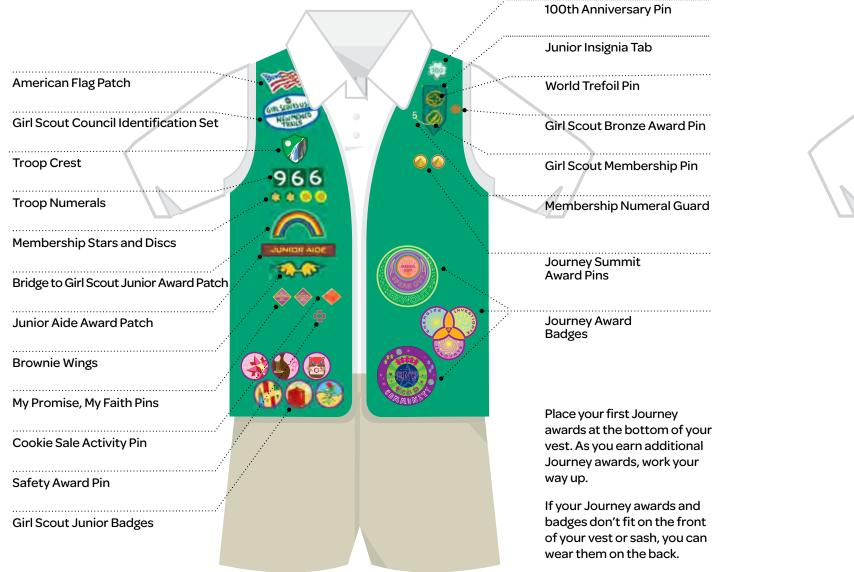


If your Journey awards and badges don't fit on the front of your vest or sash, you can wear them on the back.



Girl Scout Junior Vest

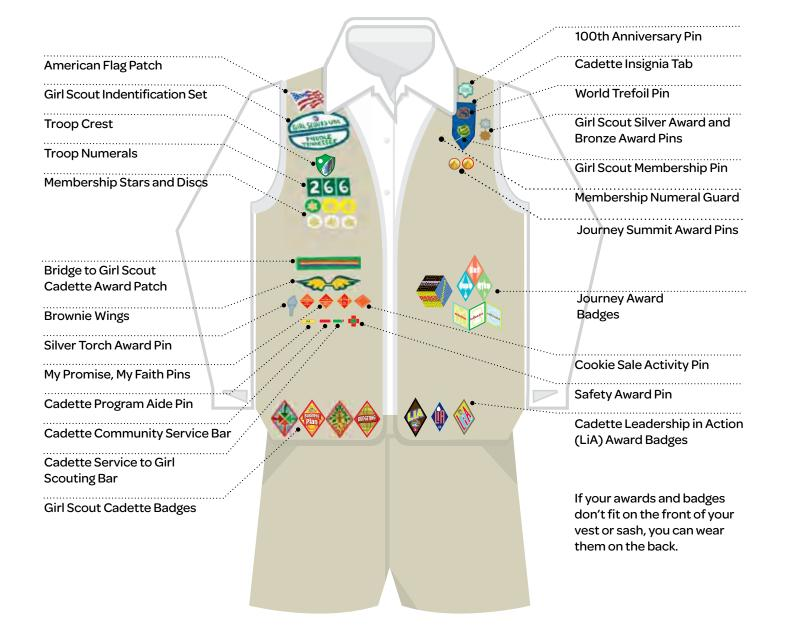
Girl Scout Junior Sash





Girl Scout Cadette Vest

Girl Scout Cadette Sash

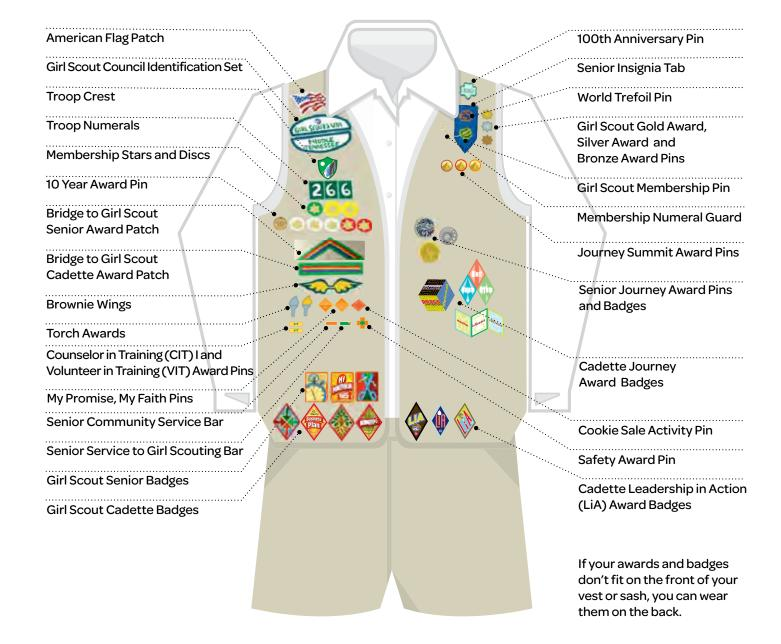




awards above your

Girl Scout Senior Vest

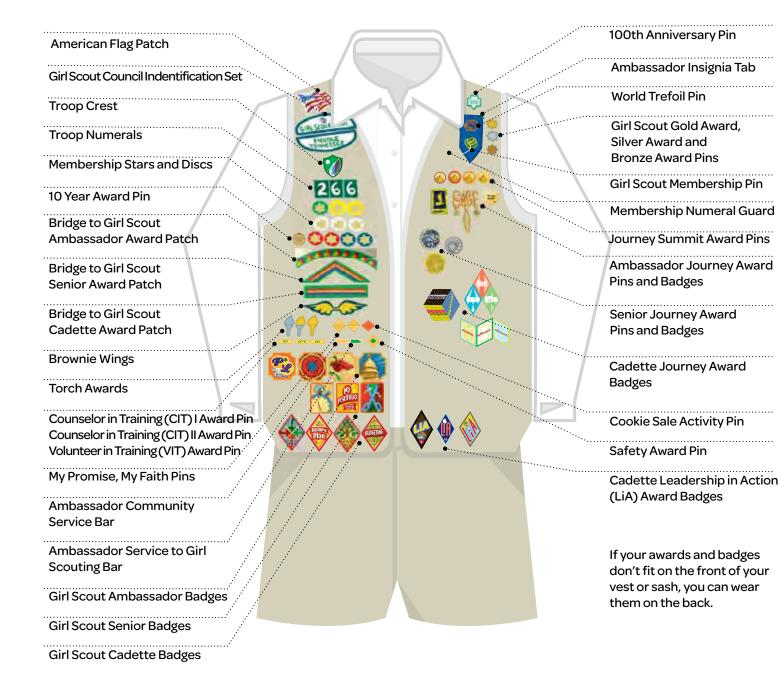
Girl Scout Senior Sash





Girl Scout Ambassador Vest

Girl Scout Ambassador Sash





Girl Scout Adult



- 1. Adult Insignia Tab
- 2. World Trefoil Pin
- 3. Adult Position Pin
- 4. Girl Scout Pin (contemporary or traditional)
- 5. Membership Numeral Guard
- 6. Girl Scout Gold Award
- 7. Bridge to Adult Girl Scouts Award
- 8. Years of Service Pin

- 9. Outstanding Volunteer Award Pin
- 10. Outstanding Leader Award Pin
- 11. Personalized ID Pin
- 12. Lifetime Membership Pin
- 13. Appreciation Pin
- 14. Thanks Badge
- 15. Thanks Badge II
- 16. Honor Pin

Note: If an adult has received more than one special recognition (e.g., Appreciation pin), the last one received is generally the one worn on the uniform.